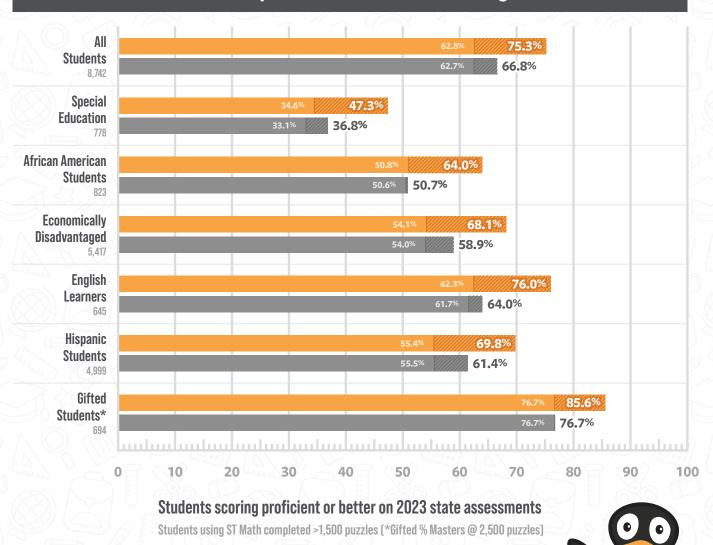
State Math
Assessment
Performance
for Students Using
ST Math



Students Across All Groups Who Use ST Math Have Higher State Scores



'22

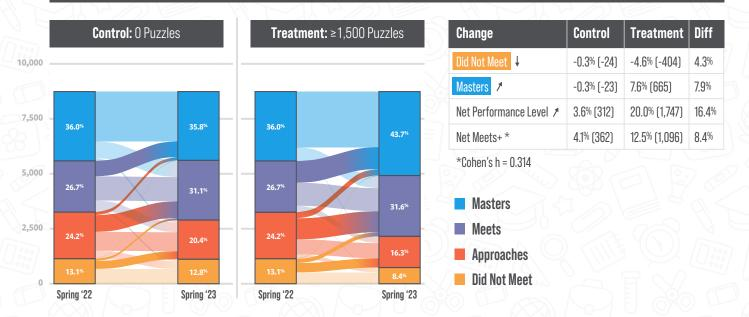
Students using ST Math Matched Comparison Group **'23**

Students using ST Math Matched Comparison Group

To learn more about ST Math outcomes, visit stmath.com/impact/results

ST Math Usage Delivers Performance Level Growth

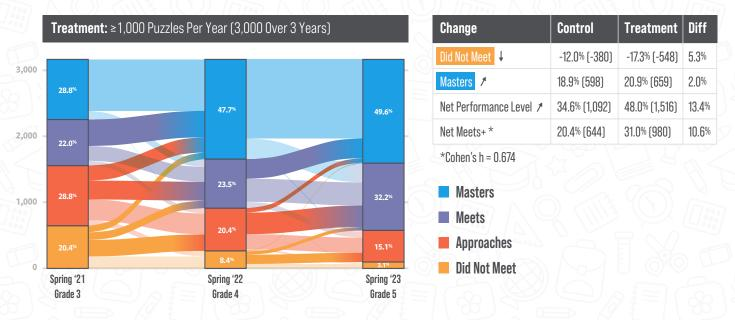
Over 35% of Students Scoring "Did Not Meet" in 2022 Increased 1+ Performance Level on 2023 State Assessments



Students who collected 1,500+ puzzles outgrew their similarly matched comparison group in % Meeting standards by 8.4 percentage points and in % Mastering standards by 7.9 points. A net 20% of ST Math users increased by 1 or more Performance Levels.

High Usage Across 3 Years Nearly Eliminates "Did Not Meet"

"Did Not Meet" Performance Level Decreased to only 3.1% of students



Students who averaged 1,000+ puzzles peer year outgrew their similarly matched comparison group in % Meeting standards by 10.6 points.

